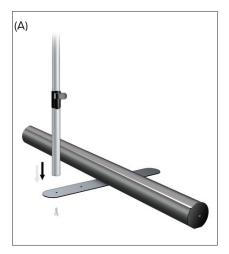
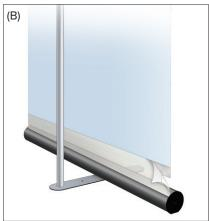
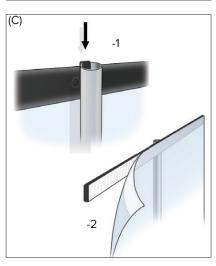
- 1. Mount pole onto base using flathead screws (if desired, use second hole for angled banner look as shown) (fig. A).
- 2. Attach banner to retractable vinyl with Velcro hook and loop (fig. B).
- 3. Hook top crossbar into pole (fig. C-1) and attach banner (fig. C-2).
- 4. Open to desired height and lock.









20190517

